# ADMISSIONS 101

THINGS CHANGE!

TRINGS CHANGE!

TO THE MOST UP TO THE

FOR WEST VIRGINIA STUDENTS ATTENDING COLLEGE IN

2020-2021



# **CFWV.COM**

#### Your gateway to West Virginia's colleges and universities

The College Foundation of West Virginia, online at cfwv.com, provides FREE resources to help students and families plan, apply, and pay for education and training beyond high school. You can explore West Virginia's colleges and universities and even use the site to apply directly to most of the state's two- and four-year schools!

Applying through cfwv.com can save you time because you can apply to several schools at once without having to re-enter your basic information (such as your name and address). Plus, the site helps you stay organized by automatically saving your applications to your portfolio.

# **ADMISSIONS 101**

#### College is possible.

Thinking about college? Well, you should be! College graduates are more likely to be employed, earn more money, and find work in careers they love!

Most workforce and education leaders use the word "college" to include any type of postsecondary education or education and training beyond high school. That means you have many options when it comes to attending college. But it also means a high school diploma is no longer enough.

Every West Virginia student should plan to complete some type of education beyond high school. **Options include:** 

- technical and professional certifications
- ✓ career and technical school programs
- ✓ apprenticeships

- √ two-year degrees
- √ four-year degrees
- ✓ military service

# CONTENTS

- Know your options
  - Types of colleges and programs
- Planning checklist
  A timeline and "to do" list for applying
- The right fit
  Find the right school or college for you
- College lingo
  Common college terms and phrases
- 9 Entrance exams
  - Preparing for and taking the ACT and SAT
- West Virginia colleges

# **KNOW YOUR OPTIONS**

#### Types of institutions

When it comes to planning your education after high school, you have a lot of options. Different types of educational institutions offer different experiences — and some will be a better fit for you than others. To get started on exploring your choices, it is important to understand that there are five main types of postsecondary institutions:

- Public career and technical schools: Career and technical schools offer training to help you develop skills that are in demand in the workforce. Students often can complete these programs within six to 18 months. Graduates of these programs often receive certificates that document their knowledge or skills in a specialized area, like plumbing, child care, culinary arts, or appliance repair. Often, students can complete these programs while still in high school or while working full— or part—time.
- Public two-year colleges: These colleges offer two-year associate degree programs in a wide variety of areas, such as English, music, computer science, business administration, medical assistance, and automotive technology. Many also offer certificate programs.
- Public four-year colleges: These colleges offer bachelor's degree programs in a wide variety of subjects, such as chemistry, biology, history, psychology, engineering, music, art, communications, and education. Students traditionally take four years to earn a bachelor's degree. Many of these schools also offer graduate programs, such as master's degree programs and doctoral degree programs.
- Non-profit private colleges and universities: There are many types of non-profit colleges and universities offering a wide variety of degrees and programs. Although tuition and fees often are higher at non-profit colleges and universities, many are able to offer large scholarships through funds provided by their donors.
- For-profit colleges and universities: For-profit colleges and universities are businesses. For-profit colleges often offer programs in more convenient time frames or formats, but their tuition and fees often are higher. Additionally, many classes and credits offered by for-profit institutions are not recognized by other types of colleges so these classes may not count toward a degree if you decide to transfer.

#### Understanding degrees and credentials

When you complete an education or training program or earn a diploma, you are earning a "credential." Credentials serve as documentation of your knowledge, skills, or qualifications. Some careers require very specific credentials. For example, you must earn a medical degree (M.D. or O.D.) to work as a doctor. In other instances, credentials are more flexible and serve as symbols of advanced skills that help you compete in the workforce.

# TYPES OF DEGREES AND CREDENTIALS

Certificate	Signifies that a student has earned knowledge in a very specific area of study often focused on a specialized trade or professional subject, like automotive technology or 9–1–1 and emergency services operation. Typically does not involve taking general education courses and usually can be completed in days, weeks, or months, rather than years; often serves to enhance a student's field of study. For example, a student pursuing a bachelor's degree in education might also earn a certificate in special education.
Associate Degree	Traditionally a two-year degree program requiring students to earn approximately 60 hours of college credit; often awarded through community and technical or junior colleges.
Bachelor's Degree	Traditionally a four-year degree program requiring students to earn approximately 120 hours of college credit; also known as a baccalaureate or undergraduate degree.
Master's Degree	A graduate degree, meaning it is typically earned after graduating from a bachelor's degree program (however, some can be earned simultaneously); usually takes two to three years to complete.
Doctoral Degree	A terminal degree, meaning it is the highest level of education that can be completed in a particular field of study; typically takes five to seven years to complete and requires intensive academic study and research. Many doctoral programs require students to complete a master's degree first. Ph.D. programs are a common type of doctoral program.
Professional Degree	A degree required to enter a specific profession; typically earned after completing a bachelor's degree program; for example, a Pharm.D. degree for pharmacy or a Doctor of Jurisprudence (J.D.) for practicing law.
Terminal Degree	A general term referring to the highest academic degree available in any particular field of study.

# THE RIGHT FIT

#### Know what's important (and what's not)

Finding the school or college that fits your needs and interests is incredibly important. It can be the difference between a positive and negative college experience — and whether or not you graduate.

#### You should definitely consider...

#### Programs and majors

Does the college offer the program you want to pursue? Is their program known to be of high quality? How is the program taught — hands on, lecture and research, or online? How will your classes help you meet your goals?

#### Success rates

What is the school's graduation rate? How likely are its graduates to get a job in their fields? How likely are its graduates to default on student loans? How will the school help you succeed? Compare schools' graduation rates to get an idea of how well they're doing.

#### **Academics**

Will you be attending a college that will challenge you academically? What is the average GPA and/or ACT/SAT score for students at the college? How do those grades and scores compare to yours?

#### **Environment**

Do you feel excited to be on campus? Do you feel safe? Does the school offer opportunities for you to experience new things that interest you? Will you be able to focus on your education there?

#### **Finances**

How much will you pay to attend the college? Can you afford it? Keep in mind that financial aid options vary from school to school and student to student — so don't just consider "sticker price."

#### Location

Do you like the town and area where the school or college is located? How does the student body interact with the community? Do you want to explore new places, or do you want or need to stay close to home?

#### You should ignore...

#### Your friends' choices

Choosing a path for your future is a personal decision. Going to school with your friends might sound like fun, but their choices might not be right for you. Think of it this way: if your friends suddenly backed out, would you still want to go?

#### Sports records

Everyone likes to be part of a winning team, but unless you're a student athlete, choosing a school based on its sports records is a bad idea. Even if you are an athlete, the factors listed above should come first—and don't count on a sports scholarship until you've received an offer in writing.

#### Sticker price

The amount of financial aid you may qualify for depends on your personal situation — and available aid varies from college to college. Before you rule out a college based on its cost, talk to a financial aid representative at the school.

#### Residence halls

Residence facilities should be safe, clean, accessible, and reasonably comfortable. Everything beyond that is a perk — not a necessity. Fancy residence halls, fitness facilities, and student lounges are nice, but these amenities shouldn't be deciding factors in choosing a college.

#### Your nerves

Everyone gets nervous about starting college—
it's a normal and healthy reaction. You should choose a
college that will challenge you to push yourself, try new
things, and step outside your comfort zone. However,
if you're terrified, it might be time to reconsider your
choice

#### College Fit Worksheet

Use this worksheet as a template to make notes on colleges. Then compare your options to find the best fit for you. The following resources can aid you in finding this information:

cfwv.com: offers detailed information about all WV colleges and colleges nationwide

collegescorecard.ed.gov: offers information about the success rates of students including graduation rates

NAME OF COLLEGE:		
DOES THIS COLLEGE OFFER MY MAJOR/AREA OF STUDY?  yes ono	IS THIS COLLEGE ACCREDITED?  • yes • no	
LOCATION:	APPLICATION DEADLINE(S):	
FOCUS: O trade/career O 2-year O 4-year	TYPE: O public O private non-profit O for-profit	
TOTAL # OF STUDENTS:	AVG. # OF FRESHMAN STUDENTS:	
AVG. % OF STUDENTS WHO RETURN 2ND YEAR:	AVG. 6-YEAR GRADUATION RATE:	
PERCENT OF APPLICANTS ADMITTED ANNUALLY:	AVG. ACT/SAT SCORES OF ADMITTED STUDENTS:	
AVG. GPA OF ADMITTED STUDENTS:	AVG. FINANCIAL AID PACKAGE: \$	
ON-CAMPUS HOUSING AVAILABLE? • yes • no		
SCHOLARSHIPS OFFERED BY THIS COLLEGE THAT I MIGHT RECEIVE:	SCHOLARSHIP APPLICATION DEADLINES:	
ACTIVITIES/SERVICES OR OTHER ASPECTS OF CAMPUS THAT INTO	EREST ME:	
	Quick tip: Consider the average range of grades and test scores for students admitted to this college. How do yours compare? If this college only admits a small percentage of applicants and your scores are toward the bottom of the range, consider this a "reach" college.	

HOW LIKELY AM I TO BE ADMITTED?

#### Give yourself options: apply to four

Are you submitting too many college applications? Or not enough? Experts say that applying to between four and six colleges is about right for most students.

Research shows that students who apply to more than one college or program are far more likely to attend college and succeed. That's because those students are more likely to receive help from admissions offices in preparing for college — and are more likely to find the college or program that's the best fit for them. But applying to dozens of schools can be overwhelming and actually prevent students from making a final decision.

Follow this rule of thumb for applying:

Apply to one "reach" college or program.

Apply to two or three "fit" colleges or programs.

Apply to one or two "safety" colleges or programs.

#### Reach, fit, or safety?

There is no master list that says whether or not a college or program represents a "reach," "fit," or "safety" option because those categories vary from student to student. A college that's a fit for you might be a reach for someone else. Use the worksheet on the previous page to gather information about each college you're considering. Then answer the questions below to categorize each of your college options as "reach," "fit," or "safety" according to your academic ability and comfort level. Remember, this is simply a tool to help you begin to consider whether or not a college might be a fit for you — it's not an exact predictor of college fit.

- 1. How do your grades and test scores compare to the average range for students admitted to this school or program?
  - a. My grades/scores are on the high-end of the range or higher than those of most students enrolling in this school or program.
  - b. My grades/scores are in the middle of the range.
  - c. My grades/scores are just below or on the low end of the range.
- 2. Does this school or program make you feel more excited or intimidated?
  - a. Excited.
  - b. Intimidated.
- 3. Does this program or college offer options to challenge you? (Ex. Can you work with highly respected experts or enroll in an honors program?)
  - a. Yes.
  - b. No.

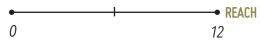
- 4. Does this school or program admit <u>fewer than</u> 20 percent of its applicants?
  - a. Yes.
  - b. No.
- 5. Does this school or program have an open admissions policy, meaning that if you meet their basic academic criteria, you will definitely get in?
  - a. Yes.
  - b. No.

#### Scoring:

**1.** a = 0 b = 1 c = 3

**5.** \_\_\_\_\_ a = 0 b = 2

#### Where does your score fall on the scale?



### ☐ ENTRANCE EXAMS

#### **ACT and SAT**

If you apply to a four—year college, the institution will probably require you to take a college entrance exam to help determine whether or not you are ready for college—level work. The most common entrance exams are the ACT and the SAT. Most West Virginia colleges and universities will accept scores from either the ACT or the SAT, but you should check with the institution you plan to attend to be sure. Your scores on these tests can help decide what colleges you can attend, the amount of financial aid you can receive, and even which classes you can take your freshman year of college. It's important to know a little about each exam so you are prepared to do your best.

**ACT:** The ACT consists of four sections: *English, mathematics, reading*, and *science*. There also is an optional writing component that we encourage you to take. Students receive five scores, one for each required section and an overall "composite" score. Scores on each section range from 1–36. The composite score represents the **average** of the four main sections, with the highest possible score being a 36.

**SAT:** The SAT consists of two parts: evidence-based reading and writing and math. Scores range from 200 to 800 for each section. Adding your scores on the reading and math sections will allow you to determine your "combined" score, with 1600 being the highest possible score on the test. Students who take the SAT as the statewide end-of-year assessment can use those scores to meet college admissions requirements. Students may also opt to retake the SAT or take the ACT to improve scores in their senior year.

Both the ACT and the SAT require you to register to take the tests, and students must pay a testing fee. If you are unable to pay the fee, ask your school counselor about applying for a fee waiver. The earlier you register, the more money you'll save because you'll avoid late fees. To register, view current testing fees, or find test dates and locations, visit act.org for the ACT or collegeboard.org for the SAT. Both tests also have rules about what you can bring to the testing site (including the type of calculator you can use), so read through these rules on the ACT and SAT websites.



#### SENIORS CAN USE LAST YEAR'S SAT SCORES FOR ADMISSIONS!

Last year, the class of 2019 took the SAT, which was the statewide summative assessment for West Virginia high school juniors. The good news is those scores can be used to meet college admissions requirements! Students may also opt to re-take the SAT or take the ACT to improve scores in their senior year.

#### Preparing for the ACT and SAT

**Study:** Don't underestimate the importance of studying. Start studying early in your junior year. There are plenty of guides, classes, and tutorials to help you study — and the state of West Virginia even offers FREE online ACT and SAT test prep courses at cfwv.com.

**Retest:** Maybe you took the test and your score was great. Or maybe you didn't score as high as you'd hoped. Either way, you can take these exams more than once to try to get a better score. According to ACT research, 55 percent of students increase their composite scores the next time they take the exam. And guess what — most colleges and scholarship programs will use your highest score!

**Relax:** Most students have test anxiety, but an easy way to reduce the pressure is to start practicing early. Don't wait until the last minute to prepare or take the tests. Taking the exams as early as possible will give you a feel for the structure of the tests, and you'll know you have time to take them again if necessary.

# PLANNING TIMELINE

#### Start planning early

Preparing for your future is a huge decision — and it shouldn't be a last minute one. Use this checklist to explore your options and take the steps necessary to apply to college programs.

**Quick tip for adult learners:** This guide is set up for high school students. If you're an adult interested in going to college, work with an admissions counselor to complete each step as soon as possible!

#### Junior year

**Begin narrowing down your college options.** Think about the degree you may want to pursue. Conduct detailed research on colleges and develop a "short list" of choices (five or six options). Visit college websites and talk to your high school counselor. Keep track of college entrance requirements and application deadlines. A great way to start your research is to use the "college matching assistant" tool at cfwv.com!

**Study for and take the SAT or ACT.** High school juniors now take the SAT as the statewide summative assessment near the end of the school year. Students can use these scores later on during the college admissions process, or they may opt to retake the SAT or to take the ACT during the senior year. Read the "entrance exams" section included in this quide for more information on these tests.

**Visit colleges.** There's no better way to get a feel for the college campus than to see it for yourself. Two to three weeks before your visit, contact the admissions office to schedule an official information session and campus tour. If you don't call ahead, don't panic. Stop in, walk around, and visit the admissions office. Make sure you take notes about your visit so you can keep track of what you did, and didn't, like.

#### Senior year: August

**Sign up to receive scholarship/grant opportunities in your inbox.** Visit **cfwv.com** to sign up to receive our monthly scholarship emails.

Plan to take the ACT/SAT again. Visit the ACT and SAT websites to find exam dates and register for upcoming tests. It's almost always a good idea to take your entrance exams a second (or even third) time to see if you are able to score higher. Most colleges and scholarship programs will consider your highest score, even if it's not your most recent score.\* That means you probably don't have to worry if you happen to score lower when you retake the exam.

#### notes...

<sup>\*</sup>To be sure, always double check the eligibility requirements for any program you're considering.

#### Senior year: September

Talk to your counselor about your college options and application fee waivers. Let your counselor know about the colleges that you are considering and ask for any additional suggestions. Remember, most colleges charge a fee when you apply. If you're unable to pay these fees, ask your counselor how to apply for an application fee waiver.

**Begin working on your application essays.** Some colleges will require you to write an application essay. Draft your essays early — this is a chance to showcase your unique talents, abilities, and desire to succeed! Share your essays with a parent, teacher, counselor, or other trusted adult for feedback. Allow plenty of time to revise and perfect your work.

**Create your résumé or list of activities.** Many colleges and scholarship programs want to know what you've done outside of the classroom, such as participating in sports, school clubs and organizations, and volunteer and work experiences. Check out the résumé builder at cfwv.com for help.

#### Senior year: October

**Sign up to receive college reminders via text.** College—bound West Virginia students can sign up to receive college reminders via text by going to cfwv.com. Students can also text with their college questions, and college access advisors will respond.

**Attend a college fair.** Meet with representatives from a variety of colleges and ask them detailed questions about what their campus has to offer. Ask about programs and majors, the campus environment, and opportunities to get involved on campus and in the community.

**Submit your college applications by Halloween.** Students who apply to more than one college or program are far more likely to attend college and succeed. Researchers recommend that students apply to at least four colleges. Students who apply early are also more likely to qualify for scholarships.

**Submit your initial transcript.** When you apply to college, you should notify your high school counselor so that he or she can send an official transcript to the colleges to which you've applied. Your application will not be considered until these transcripts have been sent.

**Start working on the FAFSA.** The Free Application for Federal Student Aid (FAFSA) is the most important application to complete to find financial aid for college. Create an account at fafsa.gov and get started on the form. It requires you to enter tax and income information, so start early.

#### Senior year: January through March

**Submit financial aid applications.** Financing your education is an important part of making a final decision about which college you will attend. Submit applications for any financial aid program for which you might qualify — and be sure to submit the Free Application for Federal Student Aid (FAFSA)! For more information on financial aid, attend a financial aid workshop in your area or visit cfwv.com.


**Visit campus.** If you haven't already, schedule official college visits for any college that is still on your "short list." Make sure to meet with an admissions officer while you're on campus, and you may want to meet with faculty, students, and financial aid representatives as well.

#### Senior year: April

**Consider pros and cons.** Begin narrowing your options by making a list of the pros and cons for each college or program to which you've been admitted. Ask yourself, "could I be happy here?" Rank your choices in order from "first-choice" on down.

**Make a decision.** Notify the admissions office of your "first-choice" college of your decision to attend. Ask them what you need to do to enroll. Call the financial aid office at the college and work with them to make sure that you are able to cover the costs of attending this school. You should also find out the absolute latest date that you could enroll at your second— and third—choice colleges. If you change your mind about your first—choice, it's important to know what options remain.

**Read College 101.** Ask your counselor for a copy of CFWV's College 101 guide or visit cfwv.com and click on the "college student" link to download a copy. Begin following the steps outlined in the guide to enroll in college, register for housing, and prepare for life on campus.



#### **REQUEST FEE WAIVERS FOR APPLICATIONS AND EXAMS!**

If you're having trouble coming up with the money to pay a college application fee or the ACT/SAT registration fee, speak with your high school counselor or college admissions counselor about a fee waiver. Colleges provide several application fee waivers each year to assist students in need, and ACT/SAT both provide waivers for students who need them.

# **COLLEGE LINGO**

Accreditation: It is important to go to a college that has been accredited, meaning that a reputable outside organization has verified that the college meets a minimum level of quality. To learn more and check to see if a school is accredited, visit ope.ed.gov/accreditation.

**Admissions office:** The admissions office oversees your application to the college, determines whether or not you will be admitted, and facilitates transfers.

Advanced Placement (AP) credits: Refers to advanced classes taken in high school that allow students to earn early college credit by passing a final exam.

•••••

Adult learner: A student, usually older than age 25, who attends college after an extended period outside of the education system. Adult learners are sometimes referred to as "nontraditional students;" however, the term is misleading, because adult learners make up a significant portion of the college student population.

**Application deadline:** The last date to submit your application and be considered for acceptance for a particular term. Application deadlines vary for each college.

Application fee: A fee some colleges charge to process your college application.

Audit: An evaluation of a student's previous coursework conducted to determine whether or not the student can count this work toward completion of his or her degree. Transfer students or adults who previously attended college but did not finish may want to request an audit. Speak with an admissions counselor to learn more about these options.

Catalog: A document containing rules and policies for your college. The catalog also often includes class offerings and descriptions, academic requirements for the college's various

degree programs, and information related to expenses.

**Co-curricular activities:** Activities a student participates in beyond those required as part of the regular school day; examples include volunteer programs, sports, school clubs, faith—based groups, and part—time jobs. Many colleges and scholarship programs consider a student's co—curricular activities in evaluating students for their program. Co-curricular is also referred to as "extra-curricular."

College Level Examination Program (CLEP) credits: Refers to college credit that is earned by taking an exam in a specific subject area. Students who pass the exam can earn credits without completing additional coursework. There often is a small fee to take CLEP exams. Check with your college's admissions office or your academic advisor to see if your college accepts these credits toward your degree.

Credit hours: Units of value given to courses, which equate to academic credits toward your degree. Credit hours are loosely based on the number of hours you are expected to spend in a particular class each week (not counting homework or other out-of-class study time). Different courses are worth different credit hours. Most classes are worth three credits. Most academic programs require students to complete a minimum number of credit hours for graduation. For example, most associate degree programs require 60 credit hours. Most bachelor's degree programs require 120.

**Deferred admission:** The practice of allowing an accepted student to postpone enrollment, usually for one year, without having to reapply.

.....

Early admission or action: Colleges may admit or accept students into college programs before they have completed high school as a gesture of confidence that the student can attend the institution upon graduation, should he or she choose to do so. Early admission does NOT limit the student's ability to receive state

or federal financial aid, and students are not "locked in."

Early decision: At some (but not many) colleges, students can apply and request an "early decision" on their admissions application. If a student applies for early decision, he or she is indicating that the college is his or her first choice and that he or she will definitely attend if admitted. A student should not apply for early decision at more than one college because he or she will be obligated to attend the early decision college if selected. However, a student can apply for early decision at one college and regular admission at others.

**Enrollment:** The process a student must complete after he or she has been accepted in order to be an "official" student at the college. To enroll, students typically must complete all forms required by the college, pay tuition and fees, and sign up for classes.

Entrance exams: Tests students take to measure their ability to complete college-level work. Typically, students take the ACT or SAT, but other tests, such as ACCUPLACER, are common. A student's scores on these exams are sometimes used to determine whether or not the student is accepted to a college and what classes he or she is required or able to take. For example, a student who scores below a minimum required score may be required to take developmental courses to "catch up" during the first year of college.

Financial aid: Money provided to a student to help pay for college. A financial aid package is the combination of grants, scholarships, loans, and work–study stipends or funds a student receives to help offset the cost of attending college. The most important step in applying for financial aid is completing the Free Application for Federal Student Aid (FAFSA).

**Graduate school:** A degree program for students who have already completed a bachelor's degree and wish to earn a higher–level degree. Not all four—year colleges offer graduate programs.

Honors programs or colleges: Students who have excelled academically in high school may be eligible to enroll in an honors program or "honors college" in college. Honors programs offer students the chance to take more difficult classes. Some scholarship programs require their scholarship recipients to participate in honors programs. Many honors programs offer additional support for honors students, such as personalized tutoring or priority registration for classes.

Major: The subject or discipline in which a student chooses to specialize. Schools typically offer many different majors or programs of study. Students who are unsure about what field they wish to study can enter college as "undecided" and work to complete their general education requirements while they decide. Students also can change majors. Changing majors or staying "undecided" too long can prevent students from graduating on time — so it is important to talk to an academic advisor when making decisions about academic majors or adjusting your program of study.

Minor: An additional area of focus or emphasis of study, often to provide students with secondary skills related to their major or to expand on a particular interest area. Minors require fewer credit hours to complete than majors.

**Open admissions:** Typically means that the admissions process is NOT competitive. In other words, students who meet the college's minimum requirements will likely be accepted to

the school.

**Orientation:** Events hosted by a college to help new students understand the enrollment process and become familiar with campus. During orientation, students often learn how to register for classes; how to use the school library, cafeteria, fitness center, and other school services; how to pay tuition and fees; and how to take care of other important details.

**Postsecondary education:** Education and training beyond high school.

**Priority deadline:** A date set by each college allowing students who apply to the school before the priority deadline to be given first consideration for acceptance. Students can apply after the priority deadline, but may not be as likely to be accepted. Priority deadlines are NOT the same as application deadlines, which are the absolute last dates to submit applications and be considered.

Room and board: Refers to charges applied to a student's account for living on campus or eating in the dining halls. "Room" applies to the cost of housing (living in the dorms) and "board" refers to the cost of meal or dining plans.

Selective admissions: Typically means that the admissions process is competitive. In other words, students who apply to institutions with a selective admissions process are compared to other applicants, and only those judged to be the best fit or most qualified are accepted to the institution. Selective admissions processes often require students to write essays, describe community activities in which they have participated, and list awards received. Institutions that have selective admissions processes often require higher academic achievement.

Semester: A way of dividing the school year into two main sessions or terms. Traditionally, colleges divide the school year into fall and spring semesters. Typically, college courses do not last more than one semester. Some students also take courses during the summer, but class schedules and term lengths during summer tend to vary. At some colleges, multiple summer sessions are

offered.

**Transcript:** The official record of college courses a student has completed and grades earned. Upon graduation, your transcript also documents the title of the degree you completed and any academic honors you earned.

**Transfer:** Students who have completed college coursework at another institution often can transfer their course credits to a different institution. Students who started college but stopped short of earning a degree and students who completed college classes while in high school should be sure to speak with an admissions counselor about transferring their credits.

**Tuition and fees:** This refers to the cost of the education provided by an institution. It does not include other expenses, such as room and board or the purchase of books. Tuition and fees are typically paid by semester.

Undeclared/Undecided or General Studies Major: Students who are unsure which degree program they wish to enter can enroll in college and begin taking general education classes as an undeclared/undecided or general studies major. Students with undeclared majors may be required to take special classes or workshops aimed at helping them determine their career interests.

**Undergraduate:** A college student who has not yet earned an associate or bachelor's degree.

# **WEST VIRGINIA COLLEGES**

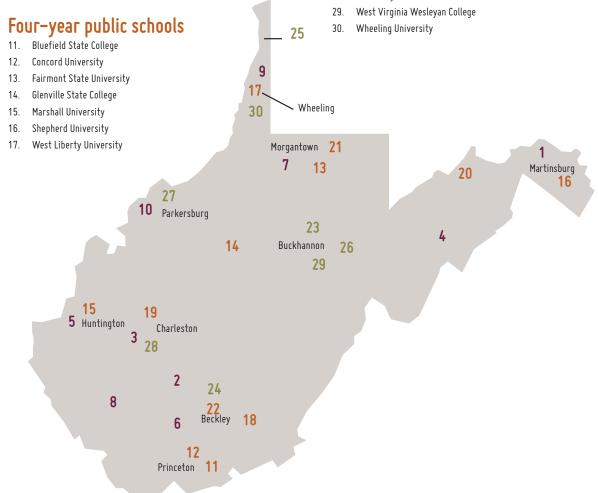
#### Two-year public schools

- 1. Blue Ridge Community and Technical College
- 2. BridgeValley Community and Technical College, Montgomery
- 3. BridgeValley Community and Technical College, South Charleston
- 4. Eastern WV Community and Technical College
- 5. Mountwest Community and Technical College
- 6. New River Community and Technical College
- 7. Pierpont Community and Technical College
- 8. Southern WV Community and Technical College
- 9. West Virginia Northern Community College
- 10. West Virginia University at Parkersburg

- 18. West Virginia School of Osteopathic Medicine
- 19. West Virginia State University
- 20. WVU Potomac State College
- 21. West Virginia University
- 22. West Virginia University Institute of Technology

#### Independent non-profit schools

- 23. Alderson Broaddus University
- 24. Appalachian Bible College
- 25. Bethany College
- 26. Davis and Elkins College
- 27. Ohio Valley University
- 28. University of Charleston



**Pursuing a program not offered in West Virginia?** Under an agreement called the "Academic Common Market," you may be able to enroll in an out-of-state program and receive the in-state tuition rate at the college or university you attend. To learn more, visit cfwv.com, click on "college-planning," then click on "explore schools."

# FREE ACT, SAT, AND GRE TEST PREP

The State of West Virginia offers free resources to help you prepare for entrance exams including the ACT, SAT, and GRE. (The GRE is the most common test required for graduate school). Log on to the state's free college-planning website, cfwv.com, to take practice tests, get study tips, review test-taking strategies, and expand your vocabulary.

- 1. Go to cfwv.com.
- 2. Click on "college planning" at the top of the screen.
- 3. Click on "test prep" in the navigation bar immediately below the main navigation links.









#### About the College Foundation of West Virginia:

The College Foundation of West Virginia (CFWV) offers free college—and career—planning resources, including cfwv.com, a free website to help students and families plan, apply, and pay for education and training beyond high school. CFWV is coordinated by the West Virginia Higher Education Policy Commission in conjunction with the West Virginia Council for Community and Technical College Education and the West Virginia Department of Education.

☐ cfwv.com

☐ /collegefoundationofwv





The College Foundation of West Virginia (CFWV) is proud to support West Virginia's attainment goal to equip 60% of West Virginians with a certificate or degree by 2030. Find out more at wvclimb.com.